CEED 2011 Question Paper

Contents:

Title	Marks	Page No.
Visual Perception and Design Sensitivity	15 marks	3-7
	15 marks	8-9
	20 marks	10-13
	20 marks	14-17
	30 marks	18-24
Pages for Rough Work		25-31
	Visual Perception and Design Sensitivity Drawing Abilities and Skills Creativity Problem Identification and Analysis Design Problem Solving	Visual Perception and Design Sensitivity15 marksDrawing Abilities and Skills15 marksCreativity20 marksProblem Identification and Analysis20 marksDesign Problem Solving30 marks

Total

100 marks



Visual Perception and Design Sensitivity

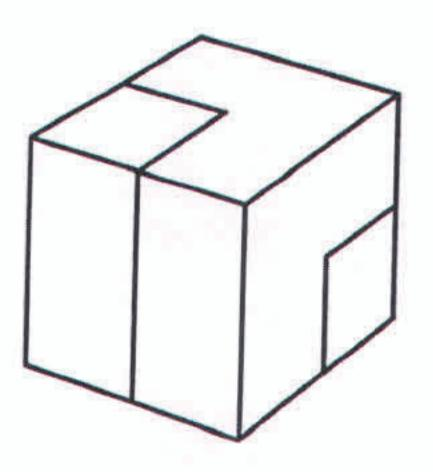
Question 1 (Answer all questions)

[15 Marks]

Q 1.1

[2 Marks]


The drawing below shows a cube made of two identical pieces. Draw one of these pieces in 3 dimensions.





[1 Mark]


Below are 5 images of televisions that belong to different time periods, placed in a random order. Write down the correct sequence of the televisions according to the time period, from present to past, in the box provided below.



Present > Past

[1 Mark]

Below are 5 images of cars that belong to different time periods, placed in a random order. Write down the correct sequence of the cars according to the time period, from **present to past**, in the box provided below.



Present > Past



CEED 2011

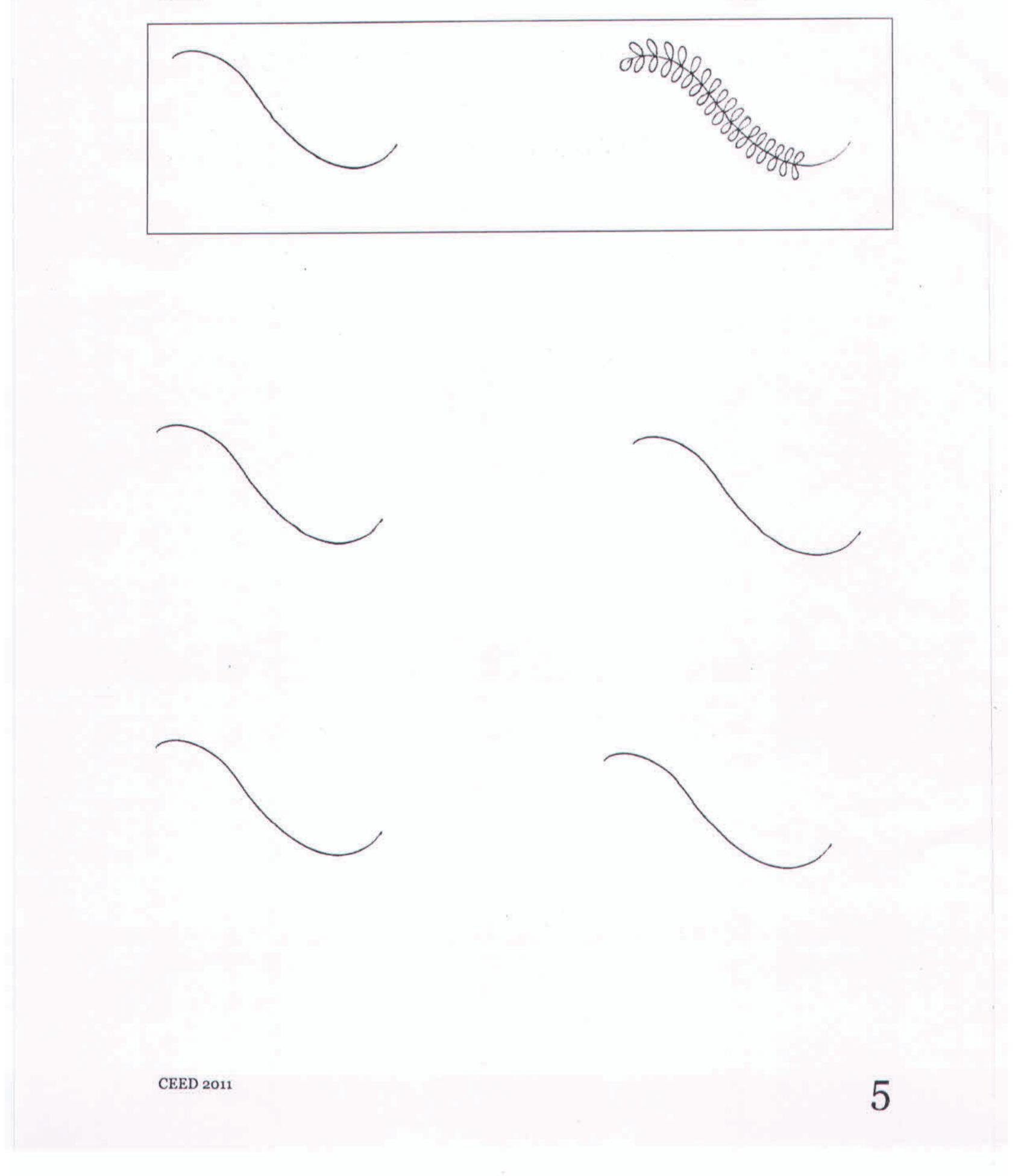
Q. 1.4

[2 Mark]

Below is a line. Visualize and Illustrate 4 different forms by making use of the line.

Line

Example



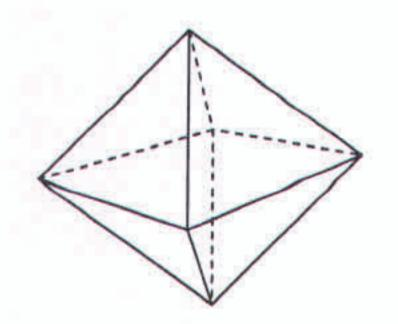
In the following sentence, there are some letters that do not match the main letter font (Times New Roman). **Identify and Circle the 8 odd fonts** that do not belong to letter font Times New Roman. Example: Letter A in the third line.

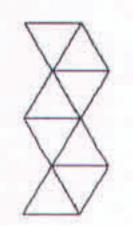
A QUICK BROWN FOX JUMPS OVER THE LAZY DOG

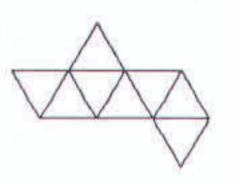
Q 1.6

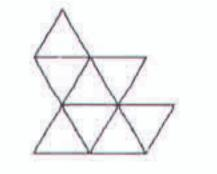
[1 Mark]

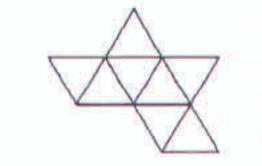
A tetrahedron is shown below made out of paper and 4 tessellations of the same. One of the 4 tessellation is wrong. Tick the wrong one.












CEED 2011

[4 Marks]

Given below are two images of the same car. Use minimum of two colours in each car to depict the following two expressions – Masculine and Feminine.



Masculine

